

Automate Ordering and Generate Best-Cost POs With Order Analyst™

Charles Owen

WHAT YOU'LL LEARN

Overview of the Order Analyst Feature

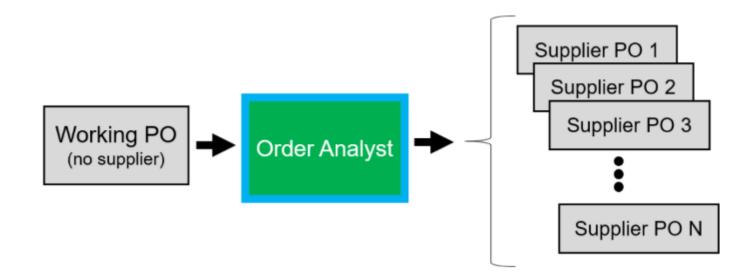
- Split Purchase Orders based on <u>Primary Supplier</u>
- Split Purchase Orders based on <u>Best Cost for EDI Supplier</u>

Order Analyst Demonstration in Paladin

- Create Purchase Order by <u>Primary Supplier</u>
- Create Purchase Order by <u>Best Cost for EDI Suppliers</u>
- Split Purchase Orders

Purchase Orders: Order Analyst Part 1 (Split PO)

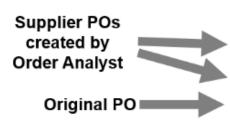
Instantly create ready-to-buy supplier purchase orders for suggested order items or a *purchase order without a selected supplier* with Order Analyst.

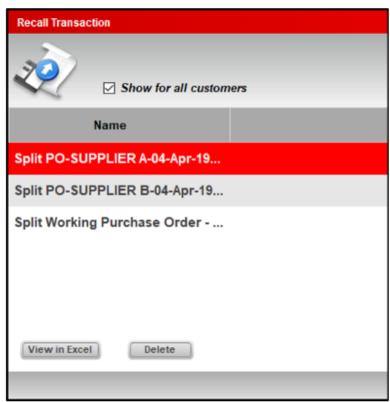




Purchase Orders: Order Analyst Part 1 (Split PO)

After the individual supplier purchase orders are created, a completion message will appear and the original and new purchase order names will have the prefix **Split**.







Purchase Orders: Order Analyst Part 1 (Split PO)



Items are split based on their Primary Supplier, **Supplier 1**.

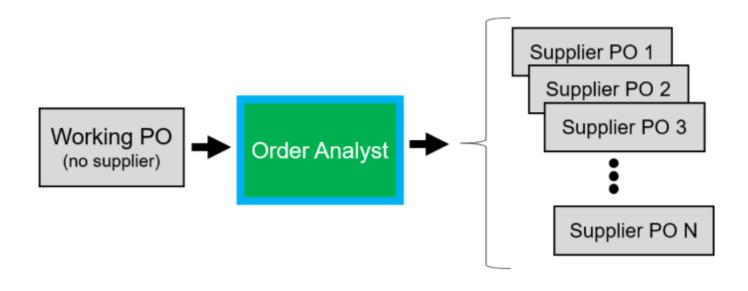






Purchase Orders: Order Analyst Part 2 (Best cost)

Compare supplier costs across your EDI systems automatically and always order from the lowest-cost EDI supplier with Order Analyst.

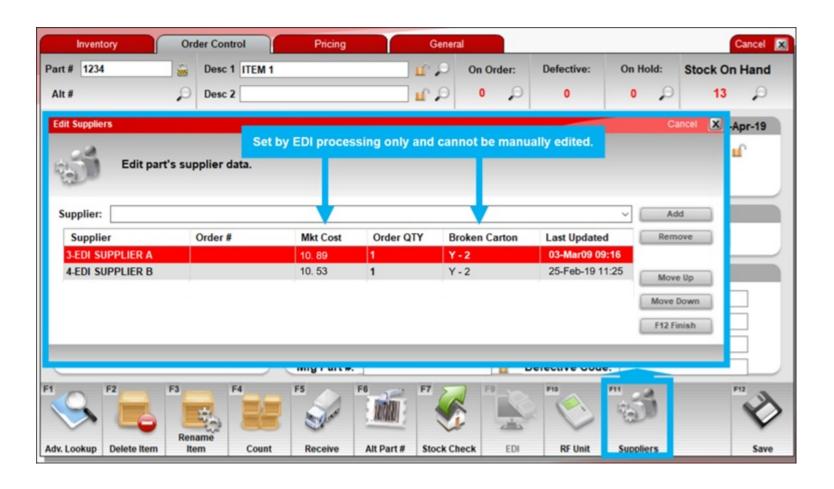


Note: The lowest-cost EDI Supplier feature is currently available when you have one or more of these EDI Suppliers:

- Ace Hardware
- Orgill Hardware
- True Value Hardware

Others added upon request.

Purchase Orders: Order Analyst Part 2 (Best cost)



Mkt Cost and Broken
Carton code are autopopulated through EDI the
first time EDI is processed
after this update.

IMPORTANT:

If only one EDI vendor exists on the inventory item, Order Analyst will order from the EDI vendor, whether it was cheaper than a non-EDI supplier or not.

Paladin Demonstration





Recording available at: portal.paladinpos.com/webinars

Check out our

Spring 2019 Release Guide
on the Help Portal